

Phone: 941-757-3696 Info@wfhinspect.com www.wfhinspect.com

## Wind Mitigation Inspection

## Village Brooke

3225-3227 Beneva Rd Sarasota FL, 34232

07/14/2023



## Note to Policyholder:

Questions regarding the results of this inspection should be directed to a member of our Quality Assurance team by dialing the number listed above, or by simply emailing us at info@wfhinspect.com

Questions regarding the impact of this inspection and your insurance coverage or premiums should be directed to either your trusted insurance agent or your insurance carrier.

Limitation of Liability: West Florida Home Inspections, LLC inspections are purely observational in nature and based upon the accessible areas of the structure as well as any available documentation provided to the inspector during the time of inspection. West Florida Home Inspections, LLC is solely verifying the presence or lack thereof of mitigation features associated with the form, and makes no warranty, express or implied, regarding the suitablity or condition of the structure under any circumstances.

## **Uniform Mitigation Verification Inspection Form**

Maintain a copy of this form and any documentation provided with the insurance policy

Inspection Date: 07/14/2023								
Owner Information								
Owner	Name: Village Brooke	Contact Person:						
Addres	s: 3225-3227 Beneva Rd			Home Phone:				
City: Sa	arasota	Zip:	34232	Work Phone:				
County	: Sarasota			Cell Phone: (941) 922	-0141			
Insuran	ce Company:			Policy #:				
Year of	<sup>`Home:</sup> 1979	# of Stories: 2	# of Stories: 2		Email: villagebrooke1@gmail.com			
NOTE: Any documentation used in validating the compliance or existence of each construction or mitigation attribute must accompany this form. At least one photograph must accompany this form to validate each attribute marked in questions 3 though 7. The insurer may ask additional questions regarding the mitigated feature(s) verified on this form.								
the	Building Code: Was the structure built in compliance with the Florida Building Code (FBC 2001 or later) OR for homes located in he HVHZ (Miami-Dade or Broward counties), South Florida Building Code (SFBC-94)?  A. Built in compliance with the FBC: Year Built 1979 For homes built in 2002/2003 provide a permit application with a date after 3/1/2002: Building Permit Application Date (MMDD/YYYY)/							
cov	ering identified.  2.1 Roof Covering Type:	Permit Application Date	FBC or MDC Product Approval #	Year of Original Installation or Replacement	No Information Provided for Compliance			
	1. Asphalt/Fiberglass Shingle	/						
	2. Concrete/Clay Tile							
	3. Metal	4/11/14	14 126139 00					
	4. Built Up							
	5. Membrane	4/11/14	14 126139 00					
	6. Other							
	A. All roof coverings listed above meet the FBC with a FBC or Miami-Dade Product Approval listing current at time of installation OR have a roofing permit application date on or after 3/1/02 OR the roof is original and built in 2004 or later.  B. All roof coverings have a Miami-Dade Product Approval listing current at time of installation OR (for the HVHZ only) a roofing permit application after 9/1/1994 and before 3/1/2002 OR the roof is original and built in 1997 or later.  C. One or more roof coverings do not meet the requirements of Answer "A" or "B".  D. No roof coverings meet the requirements of Answer "A" or "B".  Roof Deck Attachment: What is the weakest form of roof deck attachment?  A. Plywood/Oriented strand board (OSB) roof sheathing attached to the roof truss/rafter (spaced a maximum of 24" inches o.c.) by staples or 6d nails spaced at 6" along the edge and 12" in the fieldOR- Batten decking supporting wood shakes or wood shinglesOR- Any system of screws, nails, adhesives, other deck fastening system or truss/rafter (spaced a maximum of 24"inches o.c.) by 8d common nails spaced a maximum of 12" inches in the fieldOR- Any system of screws, nails, adhesives, other deck fastening system or truss/rafter spacing that is shown to have an equivalent or greater resistance 8d nails spaced a maximum of 12 inches in the field or has a mean uplift resistance of at least 103 psf.  C. Plywood/OSB roof sheathing with a minimum thickness of 7/16"inch attached to the roof truss/rafter (spaced a maximum of 24"inches o.c.) by 8d common nails spaced a maximum of 6" inches in the fieldOR- Dimensional lumber/Tongue & Groove							
Inspect	24"inches o.c.) by 8d common decking with a minimum of 2 r Any system of screws, nails, actors Initials TG Property Additional of the common street, and the com	nails per board (or 1 nail dhesives, other deck fast	per board if each board tening system or truss/ra	is equal to or less than 6 in	nches in width)OR-			

\*This verification form is valid for up to five (5) years provided no material changes have been made to the structure. OIR-B1-1802 (Rev. 01/12) Adopted by Rule 69O-170.0155  $Page\ 1\ of\ 4$ 

		_		stance than 8d common nails spaced a maximum of 6 inches in	the field or has a mean uplift resistance of at least			
		182 psf.  D. Reinforced Concrete Roof Deck.						
				or unidentified.				
		G. No attic access.						
4.		eet of		<b>achment:</b> What is the <b>WEAKEST</b> roof to wall connection? (Do e or outside corner of the roof in determination of WEAKEST types)				
	_			Truss/rafter anchored to top plate of wall using nails driven at the top plate of the wall, or	an angle through the truss/rafter and attached to			
				Metal connectors that do not meet the minimal conditions or rec	quirements of B, C, or D			
	Miı	nimal	conditio	ns to qualify for categories B, C, or D. All visible metal conne	ectors are:			
				Secured to truss/rafter with a minimum of three (3) nails, <b>and</b>				
				Attached to the wall top plate of the wall framing, or embedded the blocking or truss/rafter <b>and</b> blocked no more than 1.5" of th corrosion.				
	Ш	В. С	Clips $\Box$	Matalana and and an analysis of the transfer of				
			H	Metal connectors that do not wrap over the top of the truss/rafte Metal connectors with a minimum of 1 strap that wraps over th				
	_			position requirements of C or D, but is secured with a minimum				
	Ц	C. S	Single Wr	aps Metal connectors consisting of a single strap that wraps over minimum of 2 nails on the front side and a minimum of 1 nail o				
	П	D. I	Double W		n vito opposing oldo.			
	_			Metal Connectors consisting of 2 separate straps that are attached beam, on either side of the truss/rafter where each strap wraps of a minimum of 2 nails on the front side, and a minimum of 1 national straps.	ver the top of the truss/rafter and is secured with			
				Metal connectors consisting of a single strap that wraps over the both sides, and is secured to the top plate with a minimum of the				
			Structural	Anchor bolts structurally connected or reinforced concrete	roof.			
	片							
	H			or unidentified				
	Ш	H. N	No attic a	ccess				
5.	5. <b>Roof Geometry:</b> What is the roof shape? (Do not consider roofs of porches or carports that are attached only to the fascia or wall the host structure over unenclosed space in the determination of roof perimeter or roof area for roof geometry classification).							
		A. I	Hip Roof	Hip roof with no other roof shapes greater than 10% of the				
		B. F	Flat Roof	Total length of non-hip features: feet; Total roof sy Roof on a building with 5 or more units where at least 90%				
	_		Other Roc	less than 2:12. Roof area with slope less than 2:12				
	ш	C. C	Juici Roc	Any roof that does not qualify as cluter (A) or (B) above.				
6.		<ul> <li>econdary Water Resistance (SWR): (standard underlayments or hot-mopped felts do not qualify as an SWR)</li> <li>A. SWR (also called Sealed Roof Deck) Self-adhering polymer modified-bitumen roofing underlayment applied directly to the sheathing or foam adhesive SWR barrier (not foamed-on insulation) applied as a supplemental means to protect the dwelling from water intrusion in the event of roof covering loss.</li> <li>B. No SWR.</li> <li>C. Unknown or undetermined.</li> </ul>						
In	spec	tors I	Initials <u>T</u>	Property Address 3225-3227 Beneva Rd	Sarasota			
*T	his '	verifi	cation fo	rm is valid for up to five (5) years provided no material chan on the form.	ges have been made to the structure or			

 $Is pects \ and \ West \ Florida \ Home \ In spections \ LLC \ | \ 239-896-3986 \ | \ 941-757-3696 \ | \ In fo@Is pects.me$ 

OIR-B1-1802 (Rev. 01/12) Adopted by Rule 69O-170.0155

Page 2 of 4

7. **Opening Protection:** What is the **weakest** form of wind borne debris protection installed on the structure? **First**, use the table to determine the weakest form of protection for each category of opening. Second, (a) check one answer below (A, B, C, N, or X) based upon the lowest protection level for ALL Glazed openings and (b) check the protection level for all Non-Glazed openings (.1, .2, or .3) as applicable. Non-Glazed **Opening Protection Level Chart Glazed Openings Openings** Place an "X" in each row to identify all forms of protection in use for each Windows opening type. Check only one answer below (A thru X), based on the weakest Glass Entry Garage Garage or Entry Skylights form of protection (lowest row) for any of the Glazed openings and indicate **Doors Block** Doors **Doors** Doors the weakest form of protection (lowest row) for Non-Glazed openings. Not Applicable- there are no openings of this type on the structure Α Verified cyclic pressure & large missile (9-lb for windows doors/4.5 lb for skylights) В Verified cyclic pressure & large missile (4-8 lb for windows doors/2 lb for skylights) С Verified plywood/OSB meeting Table 1609.1.2 of the FBC 2007 Verified Non-Glazed Entry or Garage doors indicating compliance with ASTM E D 330, ANSI/DASMA 108, or PA/TAS 202 for wind pressure resistance Opening Protection products that appear to be A or B but are not verified Ν Other protective coverings that cannot be identified as A, B, or C Х No Windborne Debris Protection A. Exterior Openings Cyclic Pressure and 9-lb Large Missile (4.5 lb for skylights only) All Glazed openings are protected at a minimum, with impact resistant coverings or products listed as wind borne debris protection devices in the product approval system of the State of Florida or Miami-Dade County and meet the requirements of one of the following for "Cyclic Pressure and Large Missile Impact" (Level A in the table above). Miami-Dade County PA 201, 202, and 203 Florida Building Code Testing Application Standard (TAS) 201, 202, and 203 American Society for Testing and Materials (ASTM) E 1886 and ASTM E 1996 Southern Standards Technical Document (SSTD) 12 For Skylights Only: ASTM E 1886 and ASTM E 1996 For Garage Doors Only: ANSI/DASMA 115 A.1 All Non-Glazed openings classified as A in the table above, or no Non-Glazed openings exist A.2 One or More Non-Glazed openings classified as Level D in the table above, and no Non-Glazed openings classified as Level B, C, N, or X in the table above A.3 One or More Non-Glazed Openings is classified as Level B, C, N, or X in the table above B. Exterior Opening Protection- Cyclic Pressure and 4 to 8-lb Large Missile (2-4.5 lb for skylights only) All Glazed openings are protected, at a minimum, with impact resistant coverings or products listed as windborne debris protection devices in the product approval system of the State of Florida or Miami-Dade County and meet the requirements of one of the following for "Cyclic Pressure and Large Missile Impact" (Level B in the table above): ASTM E 1886 and ASTM E 1996 (Large Missile – 4.5 lb.) SSTD 12 (Large Missile – 4 lb. to 8 lb.) For Skylights Only: ASTM E 1886 and ASTM E 1996 (Large Missile - 2 to 4.5 lb.) B.1 All Non-Glazed openings classified as A or B in the table above, or no Non-Glazed openings exist B.2 One or More Non-Glazed openings classified as Level D in the table above, and no Non-Glazed openings classified as Level C, N, or X in the table above B.3 One or More Non-Glazed openings is classified as Level C, N, or X in the table above C. Exterior Opening Protection- Wood Structural Panels meeting FBC 2007 All Glazed openings are covered with plywood/OSB meeting the requirements of Table 1609.1.2 of the FBC 2007 (Level C in the table above). C.1 All Non-Glazed openings classified as A, B, or C in the table above, or no Non-Glazed openings exist C.2 One or More Non-Glazed openings classified as Level D in the table above, and no Non-Glazed openings classified as Level N or X in the table above C.3 One or More Non-Glazed openings is classified as Level N or X in the table above Inspectors Initials TG Property Address 3225-3227 Beneva Rd Sarasota


\*This verification form is valid for up to five (5) years provided no material changes have been made to the structure or inaccuracies found on the form.

OIR-B1-1802 (Rev. 01/12) Adopted by Rule 69O-170.0155

N. Exterior Opening Protection (unverified shutter sprotective coverings not meeting the requirements of A with no documentation of compliance (Level N in the tax	nswer "A", "B", or C" or syste							
<u> </u>	<i>'</i>	Claration with a second						
	N.1 All Non-Glazed openings classified as Level A, B, C, or N in the table above, or no Non-Glazed openings exist  N.2 One or More Non-Glazed openings classified as Level D in the table above, and no Non-Glazed openings classified as Level X in the							
N.3 One or More Non-Glazed openings is classified as Lev	el X in the table above							
X. None or Some Glazed Openings One or more Glaz		vel X in the table above.						
MITIGATION INSPECTIONS MUST BE CERTIFIED BY A QUALIFIED INSPECTOR. Section 627.711(2), Florida Statutes, provides a listing of individuals who may sign this form.								
Qualified Inspector Name: Tronn Goehring	License Type: State Licensed Home Inspector	License or Certificate #: HI13608						
Inspection Company: West Florida Home Inspections		941) 757-3696						
Qualified Inspector – I hold an active license as a		(011) 101 0000						
Home inspector licensed under Section 468.8314, Florida Statutes who has completed the statutory number of hours of hurricane mitigation training approved by the Construction Industry Licensing Board and completion of a proficiency exam.								
Building code inspector certified under Section 468.607, Florida								
General, building or residential contractor licensed under Section	•							
Professional engineer licensed under Section 471.015, Florida S								
Professional architect licensed under Section 481.213, Florida S								
Any other individual or entity recognized by the insurer as posses verification form pursuant to Section 627.711(2), Florida Statute		to properly complete a uniform mitigation						
Individuals other than licensed contractors licensed under Section 489.111, Florida Statutes, or professional engineer licensed under Section 471.015, Florida Statutes, must inspect the structures personally and not through employees or other persons.  Licensees under s.471.015 or s.489.111 may authorize a direct employee who possesses the requisite skill, knowledge, and experience to conduct a mitigation verification inspection.  I. Tronn Goehring am a qualified inspector and I personally performed the inspection or (licensed)								
(print name)  contractors and professional engineers only) I had my employee () perform the inspection (print name of inspection)								
and I agree to be responsible for his/her work.	•	•						
Qualified Inspector Signature:	Date:	7/14/2023						
An individual or entity who knowingly or through gross no subject to investigation by the Florida Division of Insurance appropriate licensing agency or to criminal prosecution. (Secretifies this form shall be directly liable for the misconduct performed the inspection.	e Fraud and may be subject ection 627.711(4)-(7), Florid	to administrative action by the a Statutes) The Qualified Inspector who						
<b>Homeowner to complete:</b> I certify that the named Qualifie residence identified on this form and that proof of identification								
Signature:l	Date:07/14/202	3						
An individual or entity who knowingly provides or utters a obtain or receive a discount on an insurance premium to w of the first degree. (Section 627.711(7), Florida Statutes)								
The definitions on this form are for inspection purposes on as offering protection from hurricanes.	ly and cannot be used to cer	tify any product or construction feature						
Inspectors Initials TG Property Address 3225-3227 B	eneva Rd	Sarasota						
*This verification form is valid for up to five (5) years provided no material changes have been made to the structure or inaccuracies found on the form								

OIR-B1-1802 (Rev. 01/12) Adopted by Rule 69O-170.0155

Page 4 of 4



BUILDING 10
3225 3227

Front Elevation



Address



Left Elevation



Right Elevation



Rear Elevation


Rear Elevation




**Roof Covering** 



corrugated concrete deck form



Structural



Roof geometry




100% reinforced masonry



**Unverified/Unrated Protection** 



**Unverified/Unrated Protection** 



Roof covering

Ispects and West Florida Home Inspections LLC | 239-896-3986 | 941-757-3696 | Info@Ispects.me